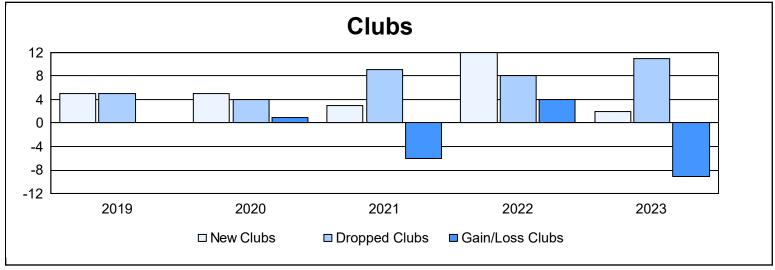
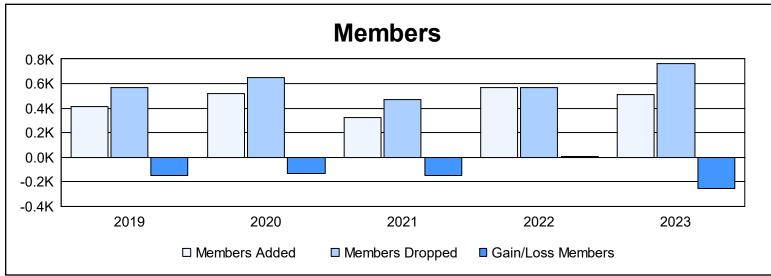
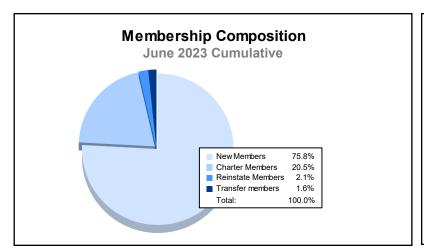
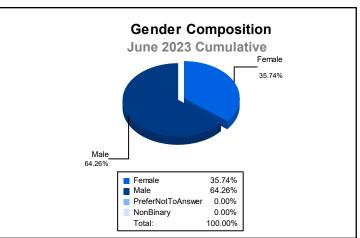
District 354 A As of June 2023 Cumulative

Year	New Clubs	Dropped Clubs	Gain/ Loss Clubs	New Members	Charter Members	Reinstate Members	Transfer Members	Total Member Added	Total Members Dropped	Gain/ Loss Members
2018-2019	5	5	0	272	121	20	2	415	567	-152
2019-2020	5	4	1	331	133	34	24	522	651	-129
2020-2021	3	9	-6	237	68	11	4	320	469	-149
2021-2022	12	8	4	255	306	4	6	571	569	2
2022-2023	2	11	-9	388	105	11	8	512	765	-253
Average	5	7	-2	297	147	16	9	468	604	-136









MBR0065 Page 2 of 2 10/6/2023 2:54:35PM